

Roadway Command & Intersection Analysis

Rob Raheb, EMT/P, CIC Emergency Response Training Specialist



Objectives

The student will be able to:

- Define Due Regard
- Define Notice of Approach
- Understand the proper use of sirens & the different audible tones
- Understand & define the Doppler Effect
- Understand sound penetration
- Understand how the siren effects the EVO
- Define Roadway Command



Objectives

The student will be able to:

- Discuss & evaluate Intersection Analysis
- Understand the effects of a collision
- Understand how to approach an intersection with a red light
- Understand how to approach an intersection with a green light
- Understand how to properly enter and exit an intersection



DUE REGARD

- A reasonably careful person, performing similar duties and under similar circumstances, would act in the same manner.
- Ambulance operators are subject to all traffic regulations unless a specific exemption is made in the state or local statutes.
- Exemptions are legal only in the emergency mode.
- Even with exemptions, EVO's can be found criminally or civilly liable.



NOTICE OF APPROACH

- Part of Due Regard.
- Vehicles are to yield the right of way when emergency vehicles approach with warning devices engaged.
- Vehicles can't yield the right of way if YOU don't give them "Notice of Approach"
- Notice of Approach is giving the other vehicle the ability to Recognize, Process, and React to YOUR lights and siren.



Audible Signals


High-Low



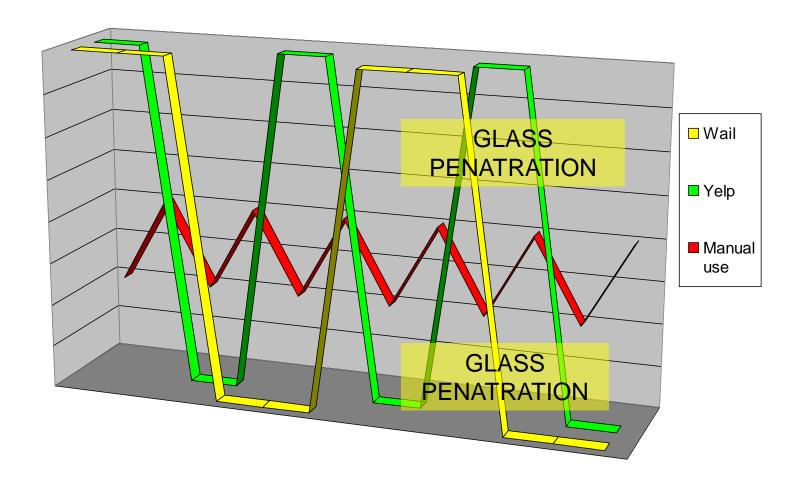
















FG +0.1 SG +0.0 Time -15.00 Front View



Siren Effects On The Ambulance Operator

SIRENCIDE

- Produces Tunnel Vision.
- Releases adrenaline.
- Increases pulse rate and diaphoresis.
- causes tensing of muscles

- Causes sensory overload.
- depresses the accelerator harder.
- Increases the risk of a collision.





FG -0.1 SG +0.2 Time -10.00 Front View










7/22/2006

6:57 AM













Ambulance collisions cause 10 injuries per day and 2 fatalities per month. RODER RADIO 2007



37% of all ambulance collisions occurred at an intersection with a control device.

ROBERT RAHABO © 2007



The ambulance struck the other vehicle 74% of the time in all fatal ambulance collisions.

- Ensure that you have your lights and siren on.
- Come to a complete stop before the crosswalk or plane of the intersection.
- DO NOT PUSH OTHER DRIVERS OUT INTO BUSY INTERSECTIONS IF AT ALL POSSIBLE!







FG +0.2 SG +0.0 Time -15.00 Front View



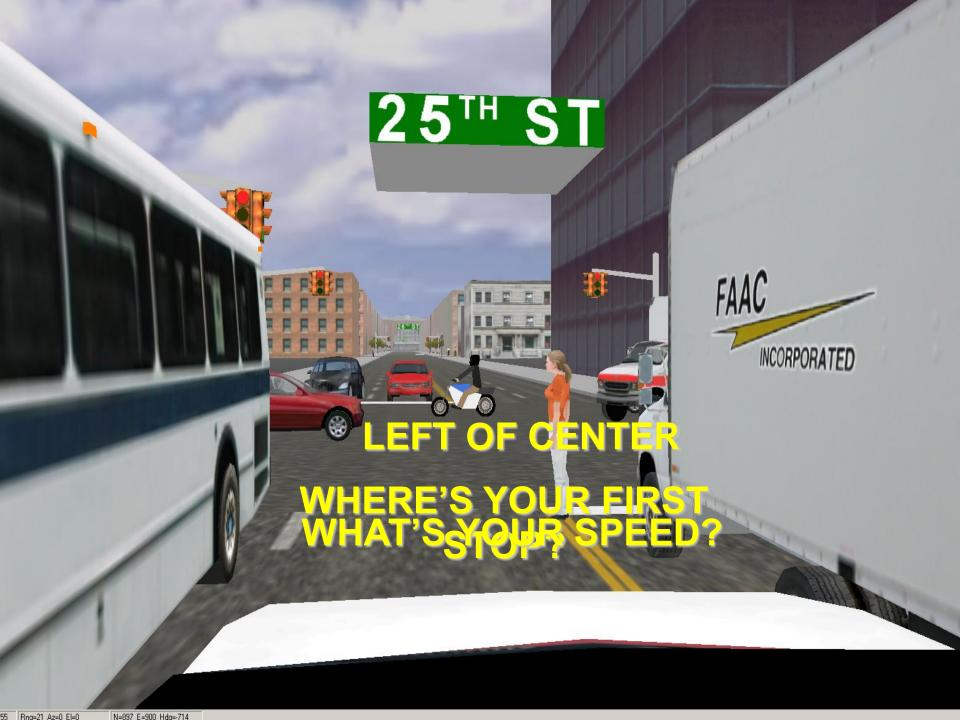
Approaching The Intersection With A Green Light

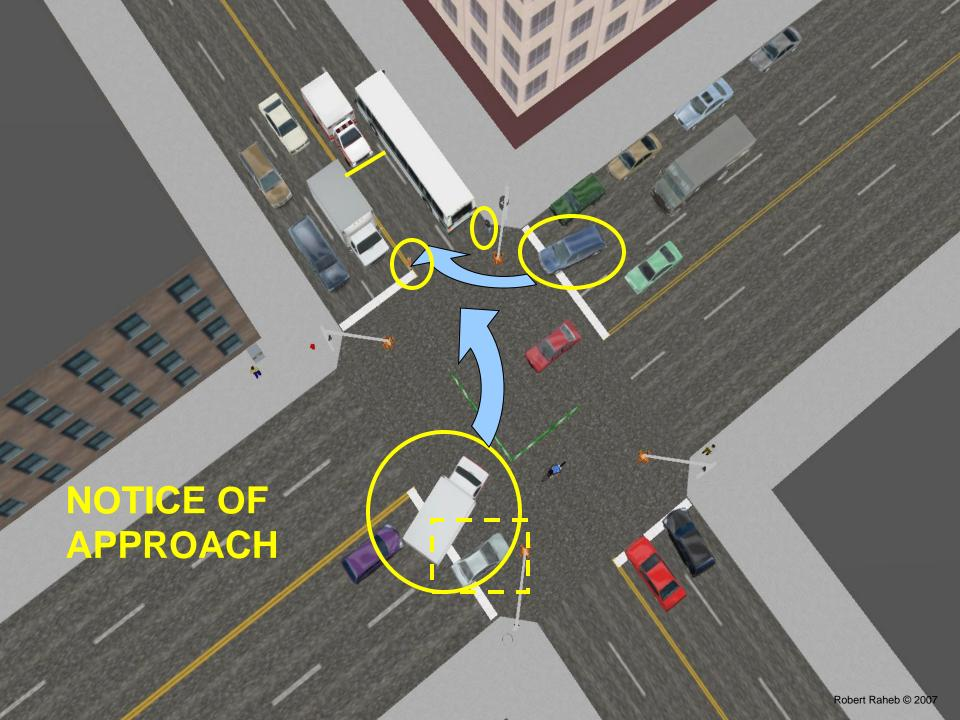
- Reduce your speed.
- Cover the brake.
- Maintain eye contact with other drivers.
- Signal the direction in which you want to go.













FG -0.1 SG -0.1 Time -15.00 Front View

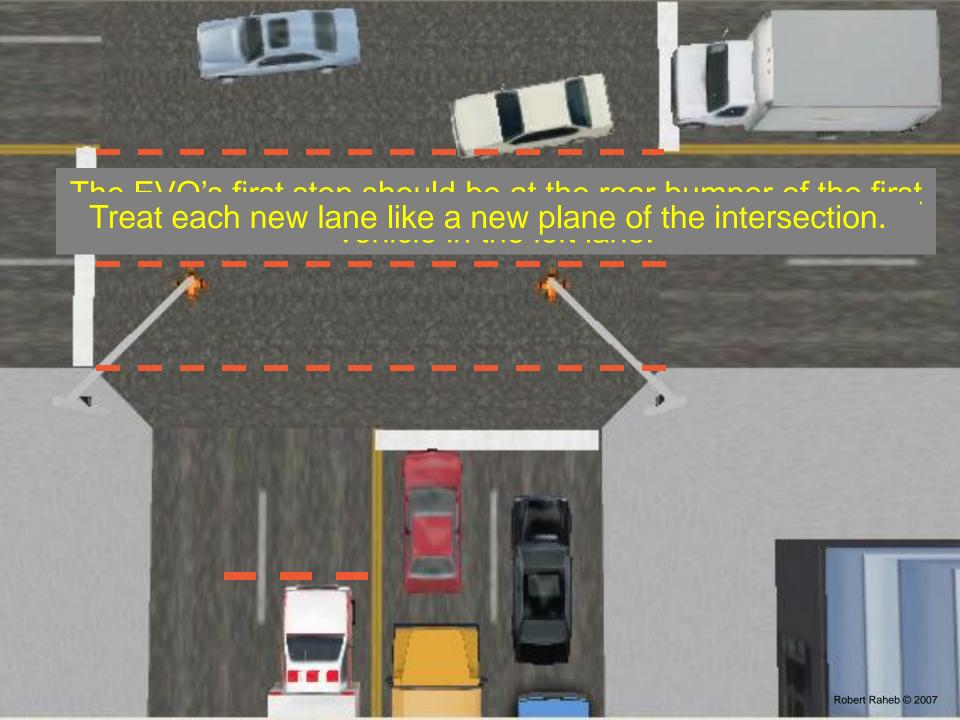


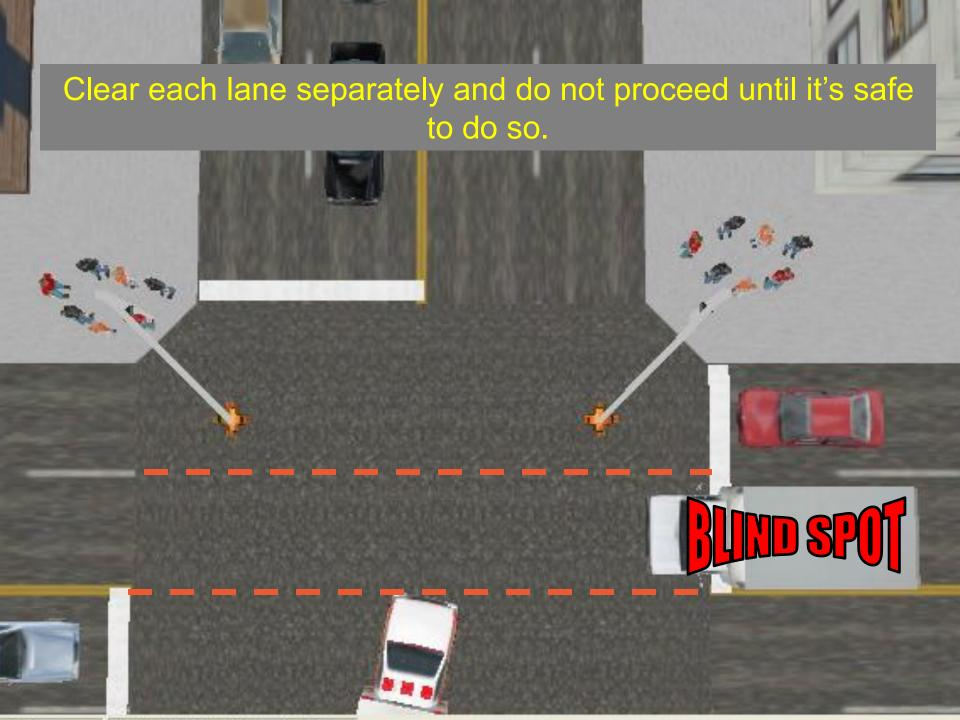














3 Rng=6 Az=-32 El=5

N=714 E=889 Hdg=-176

Preview Mode 10/26/2005 12:22 AM





14 Rng=7 Az=0 El=7

N=705 E=950 Hdg=-90

Preview Mode 10/26/2005



12



FG +0.1 SG -0.2 Time -10.00 Front View



Summary

- Notice of Approach is part of Due Regard
- If your siren isn't fully engaged, you are NOT using Due Regard
- When using the siren, remember to keep your attitude in check
- Remember that you can outrun your siren
- Remember to clear one lane at a time
- And, if the intersection is clear...



ITS PROBABLY NOT

CHECK IT AGAIN!







QUESTIONS





